

Technical Information

Product Dimensions (without safety surface)

Length: 12872mm Width: 10455mm

Height: 4163mm

Maximum Free Fall Height: 2.1 m

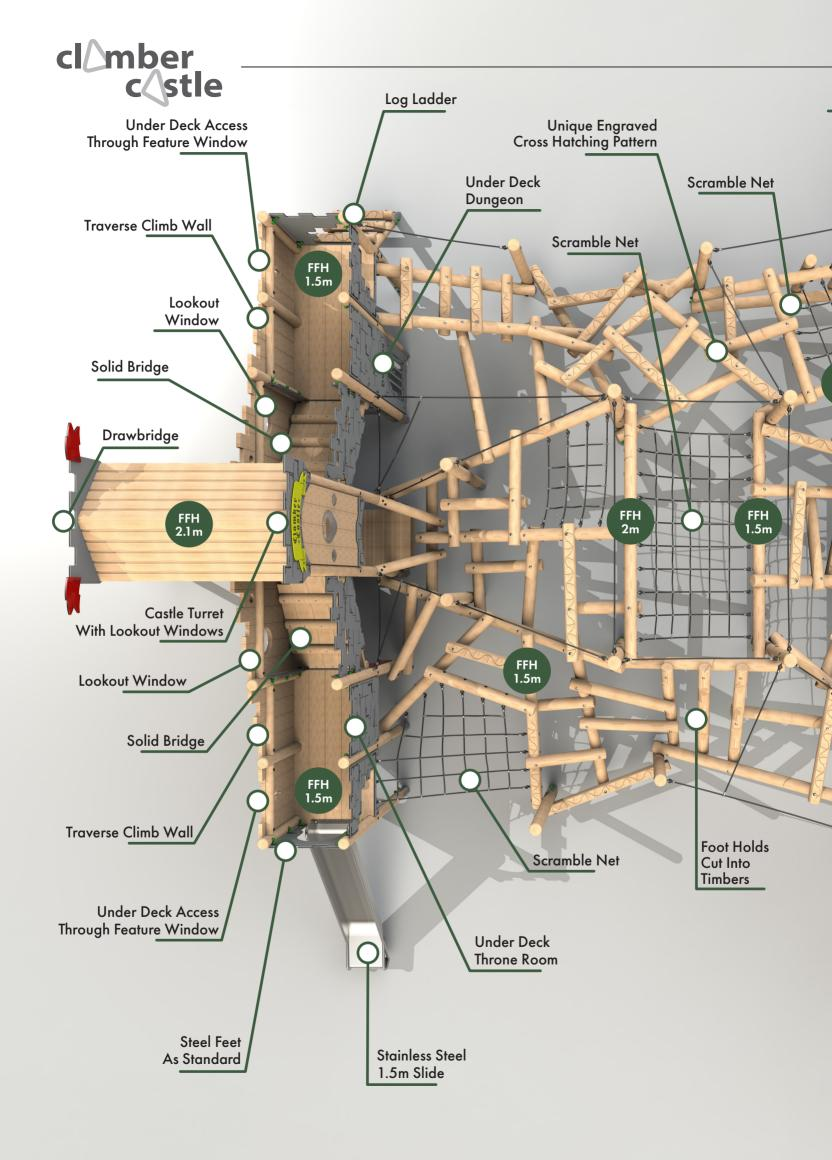
Safety Surface Dimensions

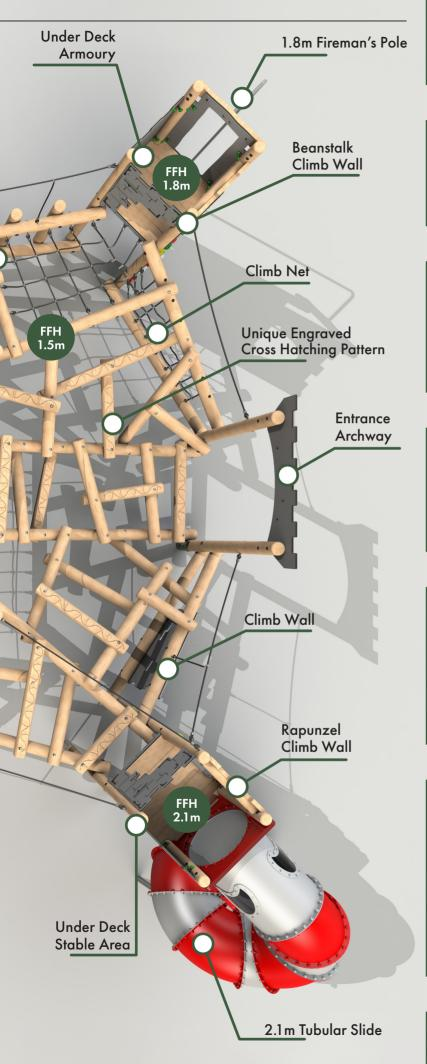
Length: 16521 mm Width: 13830mm

Total Area Required: 153.81 m2

Bespoke Rope Colours Available







EVOLUTION OF CLAMBER











Throne Room

Under Deck Dungeon

Under Deck Armoury





The Clamber Castle brings together the incredibly popular Clamber Stacks[®] and a new generation of Timber Tower ranges to produce a truly unique playground unit with the ultimate wow factor.

The intricate design of The Clamber Castle will captivate children's imagination to explore and conquer every aspect of the Castle from the darkest dungeon to the lavish throne room.

Children will enter a world of imagination helping to develop their cognitive and social skills whilst also experiencing substantial fitness benefits.

The combination of a wide variety of individual elements

allows for an extensive number of children of varying age ranges to play side by side. Multiple entry and exit points allows the user to freely explore the structure improving their climbing, balancing and traversing skills. The tried and tested sliding and climbing wall elements are teamed with scramble nets and balance challenges to offer increased excitement and a greater solo or group play experience.

Whether it's King Arthur and his Knights of the Round Table or imagining an Ogre and a Princess and their 'Far Far Away Kingdom', The Clamber Castle offers an endless world of play and imagination!








Stables

Rapunzel Climb Wall

Beanstalk Climb Wall





The Clamber Stacks® range accommodates all ages, budgets and play scheme sizes. The uncompromising approach to safety during the design and manufacturing process is paramount. With this in mind the Clamber Castle has been designed and developed in close collaboration with the Play Inspection Company to meet the demands BS EN 1176.

In order to ensure the highest level of accuracy, all units are produced on a custom made, state of the art, 6 Axis CNC machine. This technology allows unparalleled accuracy in the field of play timber production.

A E Evans Ltd reserves all rights to the design, images and photographs supplied within this brochure.